

# T92 Series Two-pole 30A PCB or Panel Mount Relay

- 40A, 2 form A (NO) and 2 form C (CO) switching capability
- Designed to control compressor loads to 3.5 tons, 110LRA / 25.3FLA
- Meets requirements of UL 508 and UL 873 spacings 8mm through air, 9.5mm over surface
- Meets requirements of VDE 8mm spacing, 4kV dielectric coil-tocontact
- Meets requirements of UL Class F construction
- UL approved for 600VAC switching (1.5HP)
- New screw terminal version (consult factory for availability, ratings)

Typical applications

HVAC, residential / commercial appliances, industrial controls.

Approvals
UL E22575 (Recognized and Listed); CSA LR48471; VDE 40019600
Technical data of approved types on request.

Contact Data	
Contact arrangement	2 form A (NO), 2 form C (CO)
Rated voltage	277VAC
Max. switching voltage	600VAC
Rated current	30A NO; 3A NC
Limiting continuous current	40A NO; 3A NC
Limiting making current	40A NO; 3A NC
Limiting breaking current	40A NO; 3A NC
Contact material	AgSnOlnO, AgCdO
Min. recommended contact load	500ma (NO)/ 100ma (NC), 12VAC
Frequency of operation, with load	360hr
Operate/release time max., including	g bounce 25/25ms
Initial contact resistance	< 100 mΩ at 6VDC 1A

Contact ratings 1)

Туре	Load	Cycles
UL508		
AgCdO		
NO	40A, 277VAC, resistive	6x10 <sup>3</sup>
NO	30A, 120/277VAC, resistive	100x10 <sup>3</sup>
NO	10A, 600VAC, general purpose	100x10 <sup>3</sup>
NO	1HP, 120VAC	100x10 <sup>3</sup>
NO	3HP, 240VAC	1x10 <sup>3</sup>
NO	1.5HP, 480 or 600VAC	100x10 <sup>3</sup>
NO	110LRA/25.3FLA, 240VAC (DC coil only)	100x10 <sup>3</sup>
NO	60LRA/14FLA, 240VAC (AC coil only)	100x10 <sup>3</sup>
NO	3A, 240VAC, pilot duty	100x10 <sup>3</sup>
NO	20A, 28VDC, resistive	100x10 <sup>3</sup>
NO	TV10, 120VAC	100x10 <sup>3</sup>
NC	3A, 277VAC	100x10 <sup>3</sup>
NC	2A, 480VAC	100x10 <sup>3</sup>
NC	1A, 600VAC	100x10 <sup>3</sup>
AgSnOlnO		_
NO	40A, 240VAC, resistive 85°C	50x10 <sup>3</sup>
NO	30A, 120/277VAC, resistive (DC coil only)	200x10 <sup>3</sup>
NO	30A, 120/277VAC, resistive (AC coil only)	100x10 <sup>3</sup>
NO	20A, 480VAC, resistive	100x10 <sup>3</sup>
NO	1.5HP, 120VAC, 2 pole making/breaking (Fig.1)	100x10 <sup>3</sup>
NO	3HP, 240VAC, 3 phase (DC coil only)	100x10 <sup>3</sup>
NO	3HP, 480VAC, 3 phase (DC coil only)	100x10 <sup>3</sup>
NO	2HP, 600VAC, 3 phase (DC coil only)	100x10 <sup>3</sup>
VDE		
AgCdO, flange		100-103
NO	20A, 400VAC	100x10 <sup>3</sup>
NC	3A, 400VAC	30x10 <sup>3</sup>
CO	20A NO / 3A NC, 400VAC	30x10 <sup>3</sup>
AgCdO, PC m	,	100x10 <sup>3</sup>
NC NC	30A, 400VAC 3A, 400VAC	30x10 <sup>3</sup>
INO	JA, 400VAO	SUXTU











30x10<sup>3</sup>

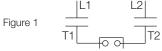
O 30A NO / 3A NC, 400VAC

Contact ratings 1) (continued)

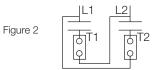
ARI 780-86 Endurance Test (section 6.6): HVAC Definite Purpose Contactor Standard

Normally Open Contacts

Single Phase/Two Pole (Both poles together switching a single load) 110 LRA, 25.3 FLA, 200K operations (DC Coil)



Single Phase Per Pole (Single load per pole) 110 LRA, 18 FLA, 200K operations (DC Coil). 60 LRA, 14 FLA, 200K operations (AC Coil).



Contact ratings at 25°C (unless otherwise noted) with relay properly vented.
 FLA, LRA ratings are compatible with 3.5 ton compressor applications.

Mechanical endurance	10x10° ops.

Coil Da	nta						
Coil volta	ige range		5 to 110VDC; 12 to 240VAC				
Max. coil	power		1.7W; 4.0VA				
Max. coil	temperature			155°C			
Coil insul	Coil insulation system according UL			Class F			
Coil vers	sions, DC co	il					
Coil	Rated	Operate	Release	Coil	Rated coil		
code	voltage	voltage	voltage	resistance	power		
	VDC	VDC	VDC	Ω±10%	W		
6	6	4.5	0.6	22	1.7		
9	9	6.75	0.9	48	1.7		
12	12	9	1.2	86	1.7		
18	18	13.5	1.8	197	1.7		
24	24	18	2.4	350	1.7		
48	48	36	4.8	1390	1.7		
110	110	82.5	11	7255	1.7		
Coil versions, AC coil							
Coil	Dotad From	Honor Opera	to Dolor	ooo Coil	Dotad soil		

Rated	Frequency	Operate	Release	Coil	Rated coil
voltage		voltage	voltage	resistance	power
VAC	Hz	VAC, 60Hz	VAC, 60Hz	2 Ω±10%	VA
12	60	9.6	1.2	9.1	4
24	60	19.2	2.4	36.6	4
110/120	50/60	96	12	950	4
220/240	50/60	192	24	3800	4
250/277	50/60	222	28	5485	4
	voltage VAC 12 24 110/120 220/240	voltage VAC Hz 12 60 24 60 110/120 50/60 220/240 50/60	voltage         voltage           VAC         Hz         VAC, 60Hz           12         60         9.6           24         60         19.2           110/120         50/60         96           220/240         50/60         192	voltage         voltage         voltage         voltage           VAC         Hz         VAC, 60Hz         VAC, 60Hz           12         60         9.6         1.2           24         60         19.2         2.4           110/120         50/60         96         12           220/240         50/60         192         24	voltage VAC         voltage Hz         voltage VAC, 60Hz         voltage VAC, 60Hz         resistance Ω±10%           12         60         9.6         1.2         9.1           24         60         19.2         2.4         36.6           110/120         50/60         96         12         950           220/240         50/60         192         24         3800



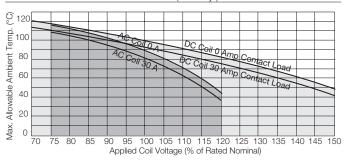
# T92 Series Two-pole 30A PCB or Panel Mount Relay (Continued)

## Coil Data (continued)

## Ambient temperature vs. coil voltage

Assumptions:

- 1. Thermal resistance = 35°C per Watt (DC only.)
- 2. Still air.
- 3. Nominal coil resistance.
- 4. Max. mean coil temperature = 155°C (change of resistance method).
- 5. Coil temperature rise due to load = 6.3°C @ 30 amps.
- 6. Curves are based on 1.7W at 25°C (DC only.).



Insulation Data	
Initial dielectric strength	
between open contacts	1500V <sub>rms</sub>
between contact and coil	4000V <sub>rms</sub>
between adjacent contact	2000V <sub>rms</sub>
Initial surge withstand voltage	
between contact and coil	6kV
Initial insulation resistance	
between insulated elements	1x10 <sup>9</sup> Ω
Clearance/creepage	
between contact and coil	8mm clearance/9.5mm creepage

## **Other Data**

Packaging/unit

Material compliance: EU RoHS/ELV, China RoHS, REACH, Halogen content refer to the Product Compliance Support Center at www.te.com/customersupport/rohssupportcenter

Ambient temperature

DC coil -55°C to 85°C AC coil -55°C to 65°C

Category of environmental protection

IEC 61810 RTI - dust protected,

RTII - flux proof, RTIII - wash tight

Vibration resistance (functional)
Shock resistance (functional)
Shock resistance (destructive)
Terminal type
Weight
Resistance to soldering heat THT
IEC 60068-2-20

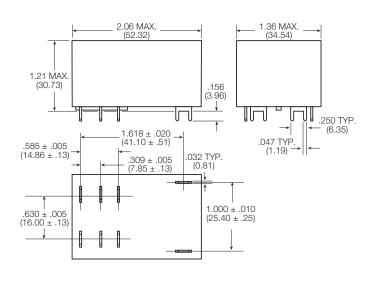
RTIII - flux proof, RTIII - wash tight
1.65mm max excursions, 10-55 Hz
100g for 11msec
100g
PCB-tht or quick connect
86g
Resistance to soldering heat THT

260°C

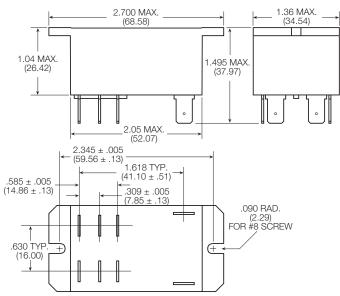
tray/30 pcs., box/120 pcs.

## **Dimensions**

T92 - Mounting and termination code 1



T92 – Mounting and termination code 2, 3 and 4

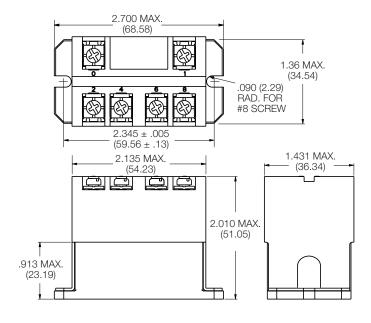




## T92 Series Two-pole 30A PCB or Panel Mount Relay (Continued)

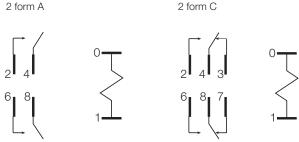
### **Dimensions**

T92 - Mounting and termination code 5



#### Terminal assignment

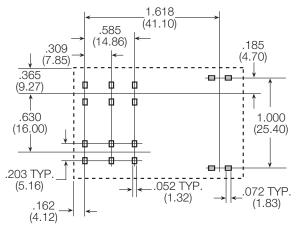
Bottom view on pins



## **PCB** layout

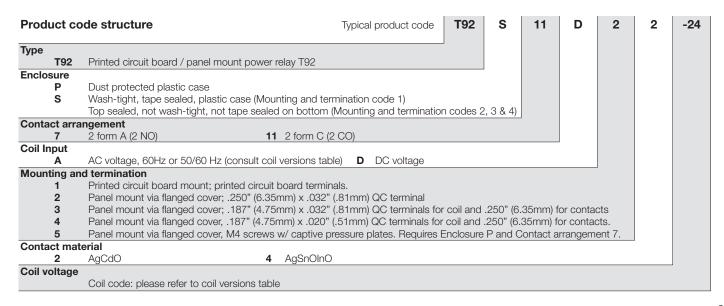
Bottom view on pins

T92 - Mounting and termination code 1



An alternate PC board layout utilizes .076  $\pm$  .003 (1.93  $\pm$  .076) diameter holes on the same center-to-center spacing shown above. Use of the rectangular holes is recommended for improved solderability.

Only necessary terminals are present on single throw models. Consequently, some holes will be unnecessary for single throw models.





# T92 Series Two-pole 30A PCB or Panel Mount Relay (Continued)

<b>Product Code</b>	Enclosure	Contacts	Coil	Mounting	Contact Material	Coil	Part Number
T92P7A22-24	Plastic dust cover	2 form A, 2 NO	AC	Panel mount + quick connect	AgCdO	24 VAC	6-1393211-0
T92P7A22-120						120 VAC	5-1393211-7
T92P7A22-240						240 VAC	6-1393211-2
T92P7A22-277						277 VAC	6-1393211-3
T92P7A24-240					AgSnOlnO	240 VAC	3-1423008-3
T92P7A52-120				Panel mount + screw terminals	AgCdO	120 VAC	1423008-8
T92P7A52-240						240 VAC	1-1423008-2
T92P7D12-12			DC	PCB terminals		12 VDC	6-1393211-5
T92P7D12-24						24 VDC	6-1393211-6
T92P7D22-12				Panel mount + quick connect		12VDC	6-1393211-9
T92P7D22-24				·		24 VDC	7-1393211-1
T92P7D22-48						48 VDC	7-1393211-2
T92P7D24-12					AgSnOlnO	12VDC	2-1423008-2
T92P7D24-24					Ŭ	24 VDC	1423008-9
T92P7D42-24					AgCdO		7-1393211-5
T92P7D52-12				Panel mount + screw terminals	9	12 VDC	1-1423008-0
T92P7D52-24						24 VDC	1423967-1
T92P11A12-120		2 form C, 2 CO	AC	PCB terminals		120 VAC	3-1393211-8
T92P11A22-12				Panel mount + quick connect		12 VAC	3-1393211-9
T92P11A22-24						24 VAC	4-1393211-3
T92P11A22-120						120 VAC	4-1393211-0
T92P11A22-240						240 VAC	4-1393211-4
T92P11A22-277						277 VAC	4-1393211-6
T92P11A24-240					AgSnOlnO	240 VAC	3-1423008-7
T92P11A42-120					AgCdO	120VAC	4-1393211-8
T92P11D12-12			DC	PCB terminals	Agodo	12 VDC	5-1393211-0
T92P11D22-12			DO	Panel mount + quick connect		12 VDO	5-1393211-3
T92P11D22-24				Tarier mount + quick connect		24 VDC	5-1393211-4
T92P11D24-12					AgSnOlnO	12 VDC	3-1423008-5
T92P11D24-24					Agonomo	24 VDC	3-1423008-6
T92S7A12-24	Wash tight	2 form A, 2 NO	AC	PCB terminals	AgCdO	24 VAC	9-1393211-8
T92S7A12-120	vvasii ligiil	2 IOIII A, 2 NO	70	1 OD terrilliais	Agodo	120 VAC	9-1393211-7
T92S7A12-120						240 VAC	9-1393211-7
T92S7A12-240	Top sealed			Panel mount + quick connect		24 VAC	1393212-4
T92S7A22-24	10p Sealeu			Failer mount + quick connect		120 VAC	1393212-4
T92S7A22-120						240 VAC	1393212-5
	Wash tight		DC	PCB terminals		12 VDC	1393212-5
T92S7D12-12 T92S7D12-24	vvasii ligiil		DC	POB terminals		24 VDC	1-1393212-0
						48 VDC	1
T92S7D12-48							1-1393212-1
T92S7D12-110					A a Ca Ola O	110 VDC 24 VDC	1393212-7
T92S7D14-24	Tara analasi			Daniel manuat i mideli a manest	AgSnOlnO		1-1423008-8
T92S7D22-12	Top sealed			Panel mount + quick connect	AgCdO	12 VDC	1-1393212-4
T92S7D22-18						18 VDC 24 VDC	1-1393212-5
T92S7D22-24							1-1393212-7
T92S7D22-110	\\\\ \ \ \ \ \ \ \ \ \ \ \ \ \ \ \ \ \	0.000	A O	DOD I I I		110 VDC	1-1393212-3
T92S11A12-24	Wash tight	2 form C, 2 CO	AC	PCB terminals		24 VAC	8-1393211-1
T92S11A12-120						120 VAC	8-1393211-0
T92S11A12-240				D 1 1 1 1		240 VAC	8-1393211-2
T92S11A22-12	Top sealed			Panel mount + quick connect		12 VAC	8-1393211-3
T92S11A22-24						24 VAC	8-1393211-6
T92S11A22-120						120 VAC	8-1393211-4
T92S11A22-240				505		240 VAC	8-1393211-7
T92S11D12-12	Wash tight		DC	PCB terminals		12 VDC	8-1393211-9
T92S11D12-24						24 VDC	9-1393211-0
T92S11D12-48						48 VDC	9-1393211-1
T92S11D12-110						110 VDC	8-1393211-8
T92S11D22-12	Top sealed			Panel mount + quick connect		12 VDC	9-1393211-3
T92S11D22-24						24 VDC	9-1393211-4