SERIES 61M

Optically Coupled for Simulated Mechanical Rotary Switch Output

FEATURES

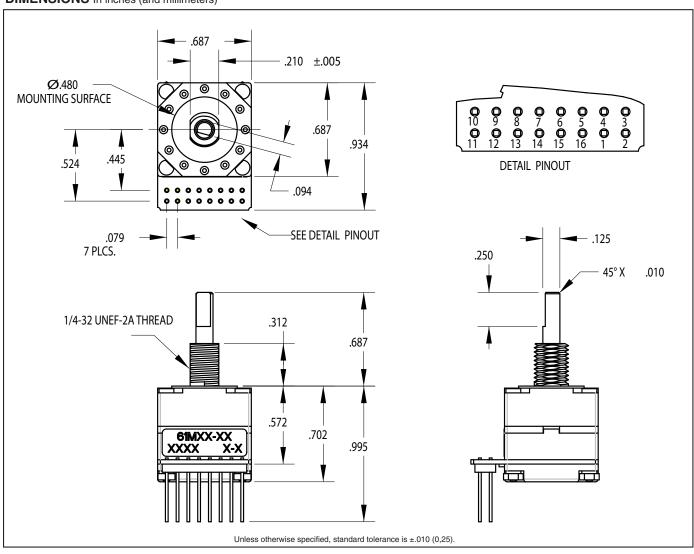
- Optical Alternative to Rotary Contacts
- One Pulse Per Detent Position Per Rotation
- Long Life of a Million Cycles
- With or Without Pushbutton
- Continuous Rotation and Fixed Stops Available
- Rugged Construction

Applications

- Avionics
- Any application requiring rotary switch output and the increased reliability of an optical device.

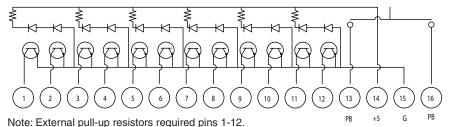


DIMENSIONS In inches (and millimeters)





CIRCUITRY and TRUTH TABLE



PIN NUMBER P1 P2 РЗ P4 P6 P8 P9 P10 P11 P12 1 2 3 4 5 • 6 7 8 • 9 10 11 12

Blank Indicates high state Indicates low state Code repeats every 12 positions

SPECIFICATIONS

Pushbutton Specifications

Rating: 10mA at 5 Vdc

Contact Resistance: Less than 10 Ohms Contact Bounce: Less than 4 mS at make

and less than 10 mS at break Actuation Life: 3,000,000 actuations

Actuation Force: 8-850±200g, 5-550±200g

Shaft Travel: .020±.010 inch

Rotary Specifications

Rating: $5.0 \pm .25 \,\text{Vdc}$

Supply Current: 60mA maximum at 5 Vdc Output: Open collector phototransistor. external pull-up resistors are required

Output Code: One pulse per position per

rotation (360 degrees CW/CCW) Logic High: 3.0V minimum Logic Low: 1.0V maximum

Power Consumption: 300mW maximum

Mechanical Life: 1 million cycles of operation (1 cycle=360° rotation) Rotational Torque: H- 10.0±3.0 in*oz, (initial) L- 4.0±1.5 in*oz

(torque shall be within 50% of initial value

throughout life)

Shaft Pushout Force: 50 lbs. minimum Shaft Pullout Force: 50 lbs. minimum

Environmental

Operating and Storage Temperature

Range: -40°C to +85°C

Humidity: 90-95% Relative Humidity at

40°C for 96 hours

Vibration: Harmonic motion with amplitude of 15g, within a varied frequency of

10-2000 hZ

Mechanical Shock: 100g's, 6 ms, Half Sine, 12.3 ft/s and 100g's, 6 ms, Sawtooth, 9.7 ft/s

Materials and Finishes

Shaft: Stainless steel

Detent/Bushing Housing: Stainless steel Code Rotor: Reinforced Thermoplastic

Stop Arm: Stainless steel

Deck Spacer: Reinforced thermoplastic

Detent Springs: Piano wire

Detent Balls: Nickel plated stainless steel Pushbutton Actuator: Zytel 70G33L

Domes: Stainless steel

Backplate: Reinforced Thermoplastic Printed Circuit Boards: NEMA Grade FR-4, double clad copper, gold plated over nickel

Phototransistor: Planar silicone

Infrared Emitter: Gallium aluminum arsenide

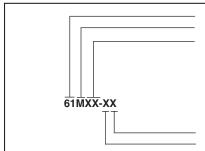
Solder Pins: Tin plated brass

Header: Hi-temp glass filled thermoplastic

UL94V-0, phosphor bronze

Resistor: Metal oxide on ceramic substrate

ORDERING INFORMATION



Series "M" Style

Angle of Throw: Detent

 $12 = 30^{\circ}$ or 12 positions

Pushbutton Force: 0 = no PB, 5 = 550g, 10 = 1,000g Rotational Torque: L = low torque, H = high torque

0 10 none 550g

Pushbutton Force

1,000g Rotational L0 L5 L10 Torque 5in-oz HO N/A H10 10in-oz

Custom materials, styles, colors, and markings are available. Control knobs available.

Available from your local Grayhill Component Distributor. For prices and discounts, contact a local Sales Office, an authorized local Distributor, or Grayhill.